HUGAU GESTION

HUGAU MONETERME

VNAV Standard Money Market Mutual Fund

Monthly report - March 2024 (data as of 03/28/2024)

MANAGEMENT STRATEGY

Hugau Moneterme invests in debt securities and money market products that meet the required maturity conditions and have a high credit quality.

RISK AND REWARD PROFILE (SRRI)

Lower risk, typically lower reward					Hight	er risk, typic	ally higher reward
1		2	3	4	5	6	7

A money market mutual fund is not a guaranteed investment. Investing in a money market mutual fund differs from investing in deposits, invested capital may vary upward or downward.

A money market mutual fund cannot rely on external support to guarantee its liquidity or stabilize its net asset value per unit or per share. The risk of capital loss must be supported by the investor.

FINANCIAL COMMENTARY

In March 2024, the HUGAU MONETERME FCP (part I) posted a flat performance of +0.37%. Its 2024 performance stands at +1.05% vs. +0.98% for its benchmark index.

In March, optimism dominated, driven by the anticipation of a rate cut, the "carrot" of central bankers, but risks remained present. In this context, the next data on inflation in the United States will be crucial. In Europe, the equation is complicated for the ECB, especially due to the rise in oil prices. No news is good news, but be careful not to succumb to euphoria: priority is given to caution.

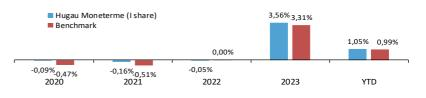
The €STR (day-to-day rate) stands at around 3.9% at the end of March 2024. The 3-Month Euribor is at 3.89%, with an average of +3.92% over the month of March.

UM & NAV					
NAV (I s	hare)	120 303,00	AUM :	426,60 Mn€	
NAV (R	share)	104 071,09 AUM :		21,92 Mn€	
			Total AUM :	448,52 Mn€	
Modifi	ed durati	on:0.24 W/	M: 92 days	WAL: 348 days	

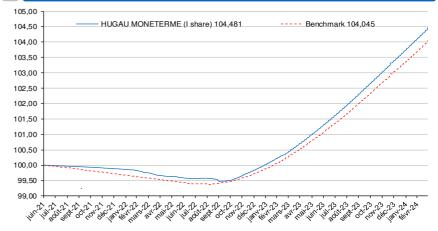
PERFORMANCE (net of fees)

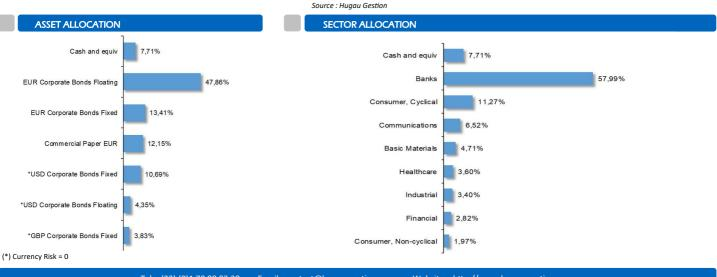
Al

	Cumulative %					Annualised %			
	1 months	3 months	6 months	YTD	1 year	3 years	5 years	3 years	5 years
Hugau Moneterme (I share)	0,369	1,052	2,122	1,052	4,020	4,447	4,330	1,44	0,84
Benchmark	0,348	0,992	2,004	0,992	3,741	3,922	2,995	1,28	0,58
Hugau Moneterme (R share)	0,369	1,052	2,122	1,052	4,020	4,447	4,330	1,44	0,84
Benchmark	0,348	0,992	2,004	0,992	3,741	3,922	2,995	1,28	0,58



NAV AND REFERENCE INDICATOR EVOLUTION





Tel. : (33).(0)1 78 09 83 20. - Email : contact@hugau-gestion.com - Website : http://www.hugau-gestion.com

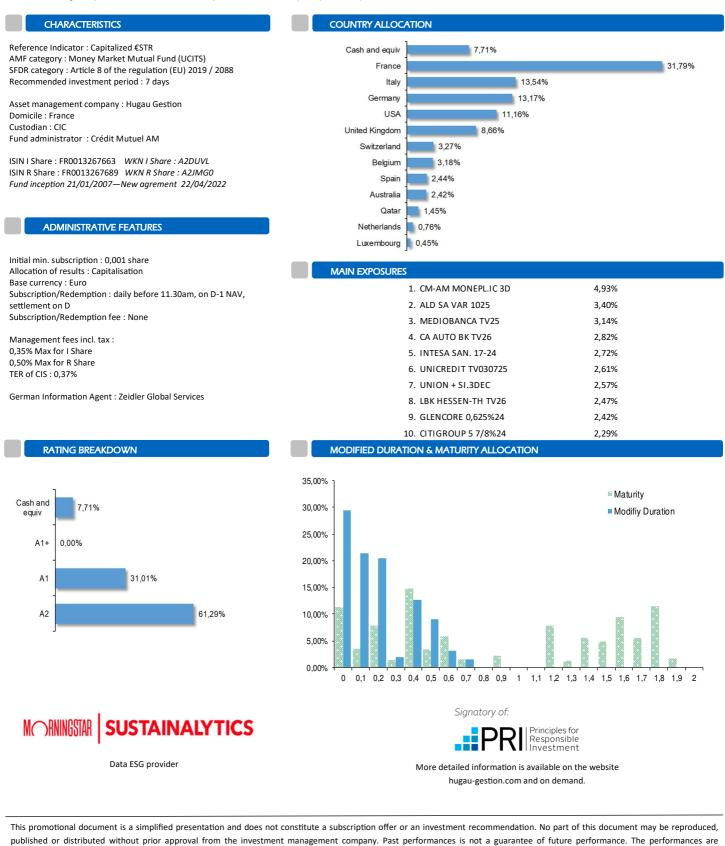
Past performances are not a guarantee of future performances. All subscribers must refer to the Key Investor Information Document (KIID) and prospectus both available on our website www.hugaugestion.com or on demand free of charge.

HUGAU GESTION

HUGAU MONETERME

Money Market Mutual Fund

Monthly report - March 2024 (data as of 03/28/2024)



calculated net of any fees by Hugau Gestion. Access to products and services presented may be restricted regarding certain persons or countries. Tax treatment depends on the individual situation of each investor, please contact your financial advisor who will help you to assess the products appropriate for you and your own financial/tax situation. All subscribers must receive the KIID prior to making a subscription. For full information regarding strategies and fees, please refer to the prospectus, KIID document or other regulatory information available on our web site www.hugau-gestion.com or free of charge on demand from the investment management company's registered offices. Hugau Gestion-60 Rue Saint Lazare-75009 Paris. Tel +33 1 78 09 83 20 - email: contact@hugau-gestion.com. An investment management company authorized by the AMF (French Market Financial Authorities) under number GP06 000008 on June 27th, 2006.